
AGRICULTURE, ANIMAL SCIENCES AND RURAL DEVELOPMENT



ISPEC 8th INTERNATIONAL CONFERENCE ON AGRICULTURE, ANIMAL SCIENCE and RURAL DEVELOPMENT

DATE - PLACE
December 24-25, 2021
Bingol, TURKEY

CONFERENCE PROCEEDINGS BOOK

EDITORS

Prof. Dr. Kagan KOKTEN

Assoc. Prof. Dr. Hakan INCI

Assoc. Prof. Dr. Seyithan SEYDOSOGLU

All rights of this book belongs to ISPEC Publishing House.

Without permission can't be duplicate or copied.

Authors of chapters are responsible both

ethically and juridically.

ISSUED: 30/12/2021

ISBN: 978-625-7720-68-7

CONFERENCE ID

CONGRESS TITLE

8th INTERNATIONAL CONFERENCE ON AGRICULTURE, ANIMAL SCIENCES AND RURAL DEVELOPMENT

DATE-PLACE
December 24-25, 2021
Bingol, TURKEY

ORGANIZATION
Bingol University

ORGANIZING COMMITTEE

Prof. Dr. Ramazan SOLMAZ
Prof. Dr. Tekin ŞAHİN
Prof. Dr. Yaşar KARADAĞ
Doç. Dr. Atilla ÇAKIR
Doç. Dr. Hakan İNCİ

PARTICIPANTS COUNTRIES

Turkey, Algeria, Brazil, China, Egypt, Ethiopia, Finland, Indonesia, India, Iran, Iraq, Kazakhstan, Macedonia, Moldova, Morocco, Nigeria, Pakistan, Russia, Romania, Serbia, South Africa, Tunisia, Ukraine, Vietnam

TOTAL ACCEPTED ARTICLE

Turkey: 141

Other Countries: 148

SCIENCE BOARD

Prof. Dr. Alaaddin YUKSEL – Bingol University

Prof. Dr. Ali Rıza DEMIRKIRAN - Bingol University

Prof. Dr. Burhan KARA - Isparta University of Applied Sciences

Prof. Dr. Bunyamin SOGUT - Bandirma Onyedi Eylul University

Prof. Dr. Erkan BOYDAK – Bingol University

Prof. Dr. Hasan KILIC – Bingol University

Prof. Dr. Ibrahim ATIS – Mustafa Kemal University

Prof. Dr. Kadir SALTALI - Kahramanmaras Sutcu Imam University

Prof. Dr. Mahmut KAPLAN – Erciyes University

Prof. Dr. Mehmet AYCİCEK – Bingol University

Prof. Dr. Mevlut AKCURA – Çanakkale 18 Mart University

Prof. Dr. Muharrem ERGUN – Bingol University

Prof. Dr. Mustafa KIZILSIMSEK- Kahramanmaras Sutcu Imam University

Prof. Dr. Nafiz CELIKTAS - Mustafa Kemal University

Prof. Dr. Ramazan MERAL – Bilecik Sheikh Edebali University

Prof. Dr. Ridvan POLAT – Bingol University

Prof. Dr. Rustu HATIPOGLU – Cukurova University

Prof. Dr. Sebahattin KAYA – Bingol University

Prof. Dr. Tolga KARAKOY - Sivas Science and Technology University

Prof. Dr. Turgay SENGUL - Bingol University

Prof. Dr. Ufuk KARADAVUT – Karabuk University

Assoc. Prof. Dr. Davut EFE - Bingol University

Assoc. Prof. Dr. Nusret OZBAY - Bingol University

Assoc. Prof. Dr. Suleyman TEMEL - Igdır University

Assoc. Prof. Dr. Senol ÇELIK - Bingol University

Assoc. Prof. Dr. Tugay AYASAN - Osmaniye Korkut Ata University

Assoc. Prof. Dr. Veysel TURAN - Bingöl Üniversitesi

Assist. Prof. Dr. Abdullah GULLER - Bingol University

Assist. Prof. Dr. Abdullah OSMANOGLU - Bingol University

Assist. Prof. Dr. Ahmet Yusuf SENGUL - Bingol University

Assist. Prof. Dr. Aysenur AKBANA - Bingol University

Assist. Prof. Dr. Azize DOGAN DEMIR - Bingol University

Assist. Prof. Dr. Huccet VURAL - Bingol University

Assist. Prof. Dr. Mehmet ULUPINAR - F	Bingol University
---------------------------------------	-------------------

Assist. Prof. Dr. Mustafa GULLU - Bingol University

Assist. Prof. Dr. Mustafa ILCIN - Bingol University

Assist. Prof. Dr. Sevda INAN - Tekirdag Namık Kemal University

Assist. Prof. Dr. Yasin DEMIR - Bingol University

Assist. Prof. Dr. Zeynep DUMANOGLU - Bingol University

Prof. Dr. Disna Ratnasekera- University of Ruhuna

Prof. Dr. Hirofumi SANEOKA- Hiroshima University

Prof. Dr. Marian Brestic- Slovak University of Agriculture

Prof. Dr. M. Shohidul ISLAM- Hajee Mohammad Danesh Science and Technology
University

Prof. Dr. Oksana SYTAR- Taras Shevchenko National University of Kyiv

Prof. Dr. Sarash KONYRBAYEVA- Kazak Devlet Pedagoji Üniversitesi

Doç. Dr. Sina BESHARAT- Urmia University

Dr. Adnan Akhter- University of Punjab

Dr. Allah WASAYA- College of Agriculture, BZU, Bahadur Sub-Campus Layyah

Dr. Alfonso CUESTA MARCOS- Bayer Crop Science

Dr. Akbar HOSSAIN- Bangladesh Wheat and Maize Research Institute (BWMRI)

Dr. Ayman ELSABAGH- Kafrelsheikh University

Dr. Elham MOTALLEBI- Islamic Azad University

Dr. Muhammad Aamir IQBA- University of the Poonch Rawalakot (AJK)

Dr. Muhammad Ali RAZA Sichuan Agricultural University

Dr. Muhammad MUBEEN COMSATS- University Islamabad, Vehari Campus

Dr. Serkan ATEŞ- Oregon State University

Dr. Shah FAHAD The University of Swabi

Prof. Dr. Disna Ratnasekera- University of Ruhuna

Prof. Dr. Hirofumi SANEOKA- Hiroshima University

Prof. Dr. Marian Brestic- Slovak University of Agriculture

Prof. Dr. M. Shohidul ISLAM- Hajee Mohammad Danesh Science and Technology
University

Prof. Dr. Oksana SYTAR- Taras Shevchenko National University of Kyiv

Prof. Dr. Sarash KONYRBAYEVA- Kazak Devlet Pedagoji Üniversitesi

Assoc. Prof. Dr. Sina BESHARAT- Urmia University

Dr. Adnan Akhter- University of Punjab

Dr. Allah WASAYA- College of Agriculture, BZU, Bahadur Sub-Campus Layyah

Dr. Alfonso CUESTA MARCOS- Bayer Crop Science

Dr. Akbar HOSSAIN- Bangladesh Wheat and Maize Research Institute (BWMRI)

Dr. Ayman ELSABAGH- Kafrelsheikh University

Dr. Elham MOTALLEBI- Islamic Azad University

Dr. Muhammad Aamir IQBA- University of the Poonch Rawalakot (AJK)

Dr. Muhammad Ali RAZA Sichuan Agricultural University

Dr. Muhammad MUBEEN COMSATS- University Islamabad, Vehari Campus

Dr. Serkan ATEŞ- Oregon State University

Dr. Shah FAHAD The University of Swabi

ISPEC 8th INTERNATIONAL CONFERENCE ON AGRICULTURE, ANIMAL SCIENCES AND RURAL DEVELOPMENT



BINGOL UNIVERSITY, TURKEY

December 24-25, 2021

CONFERENCE PROGRAM

IMPORTANT, PLEASE READ CAREFULLY

- ❖ To be able to attend a meeting online, login via https://zoom.us/join site, enter ID "Meeting ID or Personal Link Name" and solidify the session.
- ❖ The Zoom application is free and no need to create an account.
- ❖ The Zoom application can be used without registration.
- ❖ The application works on tablets, phones and PCs.
- ❖ The participant must be connected to the session 5 minutes before the presentation time.
- ❖ All congress participants can connect live and listen to all sessions.
- ❖ Moderator is responsible for the presentation and scientific discussion (question-answer) section of the session.

Points to Take into Consideration - TECHNICAL INFORMATION

- Make sure your computer has a microphone and is working.
- You should be able to use screen sharing feature in Zoom.
- Attendance certificates will be sent to you as pdf at the end of the congress.
- Requests such as change of place and time will not be taken into consideration in the congress program.

ÖNEMLİ, DİKKATLE OKUYUNUZ LÜTFEN

- ❖ Kongremizde Yazım Kurallarına uygun gönderilmiş ve bilim kurulundan geçen bildiriler için online (video konferans sistemi üzerinden) sunum imkanı sağlanmıştır.
- Online sunum yapabilmek için https://zoom.us/join sitesi üzerinden giriş yaparak "Meeting ID or Personal Link Name" yerine ID numarasını girerek oturuma katılabilirsiniz.
- ❖ Zoom uygulaması ücretsizdir ve hesap oluşturmaya gerek yoktur.
- ❖ Zoom uygulaması kaydolmadan kullanılabilir.
- ❖ Uygulama tablet, telefon ve PC'lerde çalışıyor.
- ❖ Her oturumdaki sunucular, sunum saatinden 5 dk öncesinde oturuma bağlanmış olmaları gerekmektedir.
- ❖ Tüm kongre katılımcıları canlı bağlanarak tüm oturumları dinleyebilir.
- ❖ Moderatör oturumdaki sunum ve bilimsel tartışma (soru-cevap) kısmından sorumludur.

Dikkat Edilmesi Gerekenler- TEKNİK BİLGİLER

- Bilgisayarınızda mikrofon olduğuna ve çalıştığına emin olun.
- Zoom'da ekran paylaşma özelliğine kullanabilmelisiniz.
- Kabul edilen bildiri sahiplerinin mail adreslerine Zoom uygulamasında oluşturduğumuz oturuma ait ID numarası gönderilecektir.
- Katılım belgeleri kongre sonunda tarafınıza pdf olarak gönderilecektir
- Kongre programında yer ve saat değişikliği gibi talepler dikkate alınmayacaktır

Before you login to Zoom please indicate your name surname and hall number, exp. H- 1, Lütfi ARSLAN

CONGRESS LANGUAGES: English and All Turkish Dialects

25.12.2021 | SESSION-1 | HALL-2



Ankara Local Time: 09:00-11:30



Meeting ID: 899 0040 8534 | Passcode: 001001

HEAD OF SESSION: Assoc. Prof. Dr. Nusret ÖZBAY

Authors Affiliation Presentation					
Authors	Aimaton	rresentation title			
Hadjira Naoui Mohamed Yousfi Mohamed Benalia	Université Amar Telidji Laghouat	Fatty acid composition, quantification of total tocopherols and antioxidant activity of lipid extrats from Algerian Ficus Carica fruit			
Dijana Blazhekovikj - Dimovska Stojmir Stojanovski	University "St. Kliment Ohridski	Bighead Carp (Hypophthalmichthys Nobilis, Richardson, 1845) (Pisces: Cyprinidae) As Host Of New Parasite Species Dactylogyrus Aristichthys (Long & Yu, 1958) In Macedonian Waters			
A. U. Arun Usha K. Aravind Aneesh V. Pillai	Cochin University of Science and Technology	Climate Change And Indian Legal Framework: An Anlytical View			
Batoul Essalimi Siham Esserti Lalla Aicha Rifai Tayeb Koussa Nimine Ezzouine Kacem Makroum Malika Belfaiza Lydia Faize Mohamed Faize	University Chouaib Doukkali	Enhancement Of Plant Growth, Using Plant Growth- Promoting Rhizobacteria (Pgpr) Associated With Plum Trees (Prunus domestica)			
Nasiru Adamu Aminu Adamu Ahmed	Abubakar Tafawa Balewa University Bauchi	Influence Of Feed Type And Period On Egg Quality Traits			
Ogunlesi Oluwagbenga Olaoluwa Tiyati Humwapwa Mujong Aderemi Timothy Adeleye Ogunlesi Opeyemi Elizabeth Oyeleke Peter Olaoye Akinfoyeku Aanuoluwapo Feyisayo Igwe Chigbo Okereke	Landmark University Omu Aran Kwara State	Efficient Utilization Of Eco-Friendly Biochar-Derived Materials For Sustainable Environmental Remediation			
Hamdaoui Nora Mouncif Mohamed Mennane Zakariae Omari Abdeloudoude Meziane Mustapha	University Mohammed I	Biochemical and technological characteristics of lactic acid bacteria genus Lactococcus lactis isolated from raw cow's milk			
Youssef Khachtib Lalla Hasna Zinelabidine Said Bouda Abdelmajid Haddioui	Sultan Moulay Slimane University	Genetic Diversity In Moroccan Apple Cultivars Revealed With Ssr Markers			
Nasiru Adamu Aminu Adamu Ahmed	Abubakar Tafawa Balewa University	Influence Of Feed Type And Period On Egg Quality Traits			
Bhupendra Singh Manoj Kumar Riyal	Uttarakhnad University of Horticulture and Forestry	Traditional agroforestry system of Grahwal Himalaya and their management through the study of intercropping			

(All speakers required to be connected to the session 10 min before the session starts)

Moderator is responsible for ensuring the smooth running of the presentation, managing the group discussion and dynamics.





BIGHEAD CARP (HYPOPHTHALMICHTHYS NOBILIS, RICHARDSON, 1845) (PISCES: CYPRINIDAE) AS HOST OF NEW PARASITE SPECIES DACTYLOGYRUS ARISTICHTHYS (LONG & YU, 1958) IN MACEDONIAN WATERS

Prof. Dr. Dijana Blazhekovikj - Dimovska

University "St. Kliment Ohridski", Faculty of Biotechnical Sciences, Bitola, N. Macedonia dijanablazekovic@yahoo.com, 0038978273134

ORCID NO: https://orcid.org/0000-0001-5912-9093

Prof. Dr. Stojmir Stojanovski

Hidrobiological Institute, Ohrid, N. Macedonia stojstoi@gmail.com, 0038978348124 ORCID NO: https://orcid.org/0000-0003-4704-4820

ABSTRACT

This study aimed to determine the presence of parasite fauna, prevalence, mean intensity, as well as, the seasonal dynamic of parasite species in bighead carp (*Hypophthalmichthys nobilis* Richardson, 1845) from one of the largest cyprinid aquaculture facilities in Macedonia. A total of 53 specimens of bighead carp from one of the most significant and larger cyprinid aquaculture facilities in Macedonia were subjected to parasitological investigation, by seasons. Monogenea *Dactylogyrus aristichthys* (Long & Yu, 1958) was found on gills in bighead carp, in spring and autumn. Parasite identification was performed morphologically, based on the character of significant organs, using referent keys for determination. In total, the prevalence with *Dactylogyrus aristichthys* in bighead carp was 18.87%, while the mean intensity was 70.00. Our findings of *Dactylogyrus aristichthys* in bighead carp are first recorded in Macedonia. At the same time, the bighead carp represent a new host for *Dactylogyrus aristichthys* in Macedonian waters.

Keywords: Monogenea, Parasites, Mean intensity, Prevalence, Aquaculture





INTRODUCTION

Bighead carp (*Hypophthalmichthys nobilis*, Richardson, 1845) is one of the most important farm-cultured fish species inhabiting the largest cyprinid aquaculture facilities in Macedonia. It is breeding in polyculture together with the common carp, the silver carp, and the grass carp. Bighead carp have not been found yet in open waters in our country. There aren't artificial hatcheries as well. The population of bighead carp in cyprinid aquaculture facilities in Macedonia is maintained by stocking that is carried out by import of fish fry.

The origin of bighead carp is from the Far East, so probably by introducing it in our fish farms, the parasite species that are characteristic of bighead carp have been transferred. Therefore, special care should be taken when buying stocking fish material from other countries. Uncontrolled imports of live fish into the country can contribute to the transmission of various parasites to autochthonous fish species, causing great economic and environmental damage to the fish population. Hoffman and Schubert (1984) believe that some of the imported fish species are carriers of parasites that disseminate widely in new geographical areas and infect indigenous fish species.

According to FAO (2018), the bighead carp is an important species in aquaculture, having the fifth-highest production (7.5%) of all cultured freshwater fish worldwide.

Potential pathogens including parasites constantly attack fish that can cause diseases generally associated with stressful conditions. In natural conditions, parasites may be of minimal importance, but they can contribute to significant problems in aquaculture, especially in inadequate environmental conditions and high density (Parker, 2012).

According to Gibson et al. (1996) and Woo (2006), *Dactylogyrus* spp. represents the most dominant genus within the class Monogenea. These ectoparasites are usually attached to the gills of freshwater fish of the family Cyprinidae. Jiang et al. (2013) and Tu et al. (2015) considered that infestation with monogenean parasites may lead to serious hyperplasia of the gill filaments epithelium, impairs respiratory function, and even associates with high mortalities, especially in young carps.

This study aimed to determine the presence of parasite fauna, prevalence, mean intensity, as well as, the seasonal dynamic of parasite species in bighead carp (*Hypophthalmichthys nobilis* Richardson, 1845) from one of the largest cyprinid aquaculture facilities in Macedonia.





MATERIAL AND METHODS

Specimens of bighead carp (*Hypophthalmichthys nobilis*) were obtained from one of the largest cyprinid aquaculture facilities in Macedonia. The parasitological investigations were carried out by seasons, and a total of 53 specimens of bighead carp were examined. Fish were caught by net and fish species were determined according to the key of Kottelat and Freyhof (2007). The fish were placed in plastic tanks with water obtained from the collection sites and transferred to the Department of fish diseases at Hydrobiological Insitute - Ohrid (Macedonia). Only fresh fishes were subjected to routine identification, dissection, and observation methods. Cleaned parasites were separated and put in certain fixatives, prepared for determination with determined techniques of staining and clearing (Vasiljkov, 1983; Gussev, 1983). Parasite identification was performed by morphometric analysis, using the keys of Bauer (1985) and Gussev (1983), based on the character of the copulatory organ, the haptoral sclerites like anchors, bars, and hooks.

Classical epidemiological variables (prevalence and mean intensity) were calculated according to Bush et al. (1997) using the following formulas:

Prevalence=Number of infected fish / Number of examined fish ×100 Mean intensity=Total number of parasites / Number of infected hosts

During the examinations, stereomicroscopes "Zeiss"- Stemi DV4 and "MBS 10", as well as light microscope "Reichart" with magnifications of 40 - 100 x were used.

RESULTS AND DISCUSSION

A total of 53 specimens of bighead carp (*Hypophthalmichthys nobilis*) from one of the largest cyprinid aquaculture facilities in Macedonia were examined for parasitological investigation by season, in which parasite infestation with *Dactylogyrus aristichthys* was found on gills in 10 specimens of bighead carp, of which 5 specimens in spring and 5 in autumn. This parasite species were found on all sizes of host fish. In total, the prevalence with *Dactylogyrus aristichthys* in bighead carp was 18.87%, while the mean intensity was 70.00. The prevalence with *Dactylogyrus aristichthys* by seasons was as following: spring – 33.0% and autumn - 25.0%, while the mean intensity: spring - 49,60 and autumn - 90,40.

Data on fish examined, fish infected, as well as the prevalence and mean intensity with *Dactylogyrus aristichthys*, total and by season, are given in Tables 1 & 2.





Table 1. Total prevalence and mean intensity with *Dactylogyrus aristichthys* in bighead carp (*Hypophthalmichthys nobilis*) from Macedonian waters

Fish	Number of	Number of	Mean	Prevalence	
species	examined fish	infected fish	intensity	(%)	
Bighead carp (Hypophthalmichthys nobilis)	53	53 10		18.87	

Table 2. Prevalence (P) and mean intensity (I) with *Dactylogyrus aristichthys* in bighead carp (*Hypophthalmichthys nobilis*) from Macedonian waters, by season

	Spring		Summer		Autumn		Winter	
Parasite species	I	P (%)	I	P (%)	I	P (%)	I	P
								(%)
Dactylogyrus aristichthys	49.60	33.00	/	/	90.40	25.00	/	/

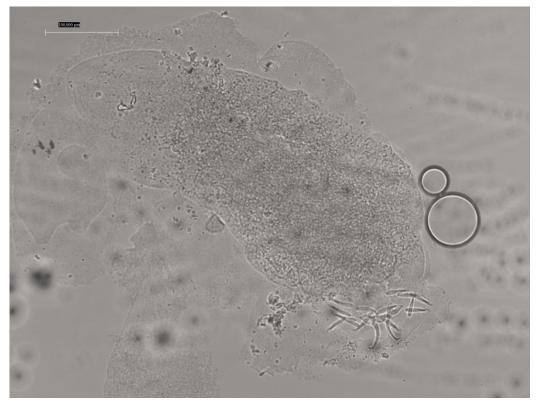


Fig. 1. Dactylogyrus aristichthys on gills in bighead carp – whole parasite (original)







Fig. 2. Dactylogyrus aristichthys on gills in bighead carp – hooks (original)

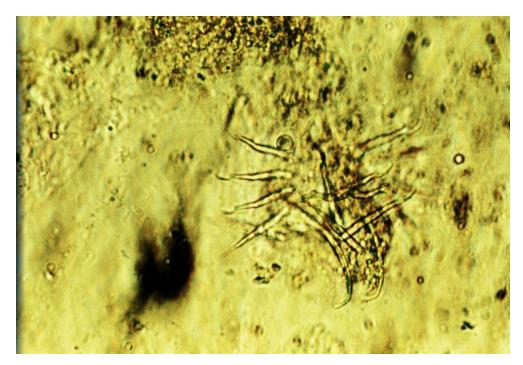


Fig. 3. Dactylogyrus aristichthys on gills in bighead carp – hooks (original)





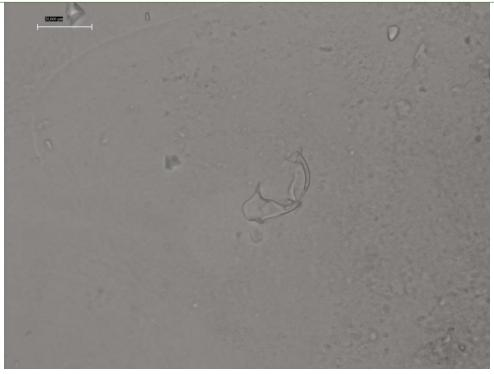


Fig. 4. Dactylogyrus aristichthys on gills in bighead carp – copulatory organ (original)

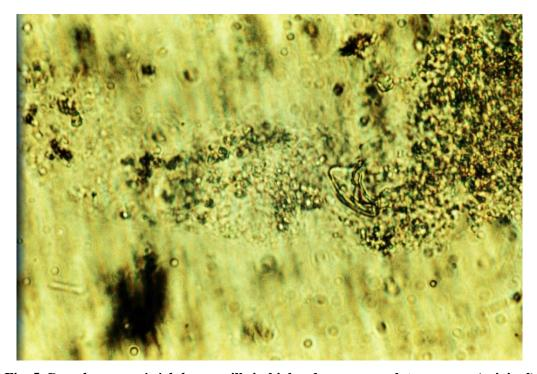


Fig. 5. Dactylogyrus aristichthys on gills in bighead carp – copulatory organ (original)





Our findings of *Dactylogyrus aristichthys* in bighead carp (*Hypophthalmichthys nobilis*) are first recorded in Macedonia. At the same time, the bighead carp represent a new host for *Dactylogyrus aristichthys* in Macedonian waters.

Dactylogyrus aristichthys parasites on the gill filaments of the bighead carp. It is a parasite of small or medium size, up to 0.5 mm long and up to 0.15 mm wide. The length of the peripheral hooks ranges from 0.026 - 0.037 mm; the middle hooks of 0.042 - 0.044 mm; the basic part of 0.038 - 0.039 mm, the inner growth of 0.010 - 0.012 mm; the outer growth of 0.006 - 0.008 mm, and the sharp part of 0.007 - 0.009 mm. The dimensions of the connecting plate are 0.005 - 0.007×0.028 - 0.030 mm, and the additional plate 0.002 - 0.004×0.032 - 0.038 mm. The length of the copulatory organ is 0.025 - 0.035 mm.

According to world literary reviews, *Dactylogyrus aristichthys* has been identified in bighead carp from fish farms in Guilan and Mazandaran provinces in Iran by Shamsi et al. (2009) and Bozorgnia et al. (2012).

Bauer (1985) concludes that this parasite is widespread in cyprinid fishponds, sometimes with infestations of very high intensity, but pathological changes are rarely observed.

CONCLUSIONS

Our findings of monogenean *Dactylogyrus aristichthys* in bighead carp are first recorded for our country. At the same time, the bighead carp represent a new host for *Dactylogyrus aristichthys* in Macedonian waters. Total, the prevalence with *Dactylogyrus aristichthys* in bighead carp was 18.87%, while the mean intensity, 70.00.

Dactylogyrus aristichthys is found in spring and autumn, in relatively high mean intensity. Maximum prevalence and intensity of parasites occur in the course of a vernal period. Alongside that, there are three factors because of which the fish are physiologically less resistant to parasites during the spawning period: weaker condition, stress, and disruption in the production of estrogen. Also, after the winter period, which is a latent period, the vernal period provides better conditions for the development and reproduction of the parasites, which is mainly why they increase in number.

The population of bighead carp in cyprinid aquaculture facilities in Macedonia is maintained by stocking that is carried out by import of fish fry. For this reason, the introduction of exotic pathogens by fish imports into the country should be strictly controlled and evaluated from the outset, to protect not only autochthonous fish species but also the aquatic ecosystem itself.





REFERENCES

- Bauer, O.N. (1985) Opredelitelj parazitov presnovodnih ryb fauni SSSR. Tom II (Parazitiţeskie mnogokletoţnie. Pervaja ţast). Akademia Nauk SSSR. Izdateljstvo "Nauka", Leningrad.
- Bauer, O.N. (1987) Opredelitelj parazitov presnovodnih ryb fauni SSSR. Tom III (Parazitiţeskie mnogokletoţnie. Vtoraja ţast). Akademia Nauk SSSR. Izdateljstvo "Nauka", Leningrad.
- Bozorgnia, A., Youssefi, M.R., Barzegar, M., Hosseinifard, S.M., Ebrahimpour, S. (2012) Biodiversity of Parasites of Fishes in Gheshlagh (Vahdat) Reservoir, Kurdistan Province, Iran. World Journal of Fish and Marine Sciences, 4 (3), 249-253. doi: 10.5829/idosi.wjfms.2012.04.03.61326.
- Bush, A.O., Lafferty, K.D., Lotz, J.M., Shostak, A.W. (1997) Parasitology meets ecology on its own terms: Margolis et al. Revisited. Journal of Parasitology, 83, 575-583. doi:10.7939/R3J38KV04
- FAO Fisheries & Aquaculture Hypophthalmichthys nobilis". (2018). www.fao.org.
- Gibson, D.I., Timofeeva, T.A., Gerasev, P.I.A. (1996) Catalogue of the nominal species of the monogenean genus Dactylogyrus Diesing, 1850 and their host genera. Systematic Parasitology, 35, 3-48.
- Gussev, A.V. (1983) Methodology of sampling and processing of material of monogeneans, parasitising in fishes. Academy of Sciences of USSR, Zoological Institute, Leningrad, Russia (In Russian).
- Hoffman, G.L., Schubert G. (1984) Some parasites of exotic fishes. p.p.233- 261 in W. R. Courtenay, Jr. and J. R. Stauffer.
- Jiang, Z., Zhou, Z., Meng, Z., Meng, X., Li, L., Ping, X., Zeng, Y., Mallon, D.P. (2013)
 Domestic and CITES regulations controlling the international snake trade in China.
 Oryx, 47, 532-534.
- Kottelat, M., Freyhof, J. (2007). Handbook of European freshwater fish.
- Malmberg, G. (1970) Excretory system and marginal hooks as a basis for systematics of Gyrodactylus (Trematoda: Monogenea). Arkiv for Zoologi, 23, 1-235.
- Parker, R. (2012) Aquaculture Science: 3rd (third) Edition





- Shamsi, S., Jalali, B., Aghazadeh, Meshgi, M. (2009) Infection with Dactylogyrus spp. among introduced cyprinid fishes and their geographical distribution in Iran. Iranian Journal of Veterinary Research, 10 (1), Ser. No. 26.
- Tu, X., Ling, F., Huang, A. and Wang, G. (2015) The first report of *Dactylogyrus formosus* Kulwiec, 1927 (Monogenea: Dactylogyridae) from goldfish (*Carassius auratus*) in central China. Parasitology Research. 114 (7), 2689-96. doi: 10.1007/s00436-015-4474-3
- Woo, P.T. (2006) Fish diseases and disorders", Vol. 1: protozoan and metazoan infections. CAB International, London: p.791.