

ANALYSIS OF VALUES FROM THE CLIMATIC CURVE AND HEAT LOAD ON THE WATER LOSSES IN TPP 'BITOLA'

Vladimir Mijakovski¹, Filip Mojsovski², Monika Lutovska³

Summary: Heat transfer is conducted through latent heat transfer and is proportional to the change in absolute humidity. Since the input temperature of the dry air thermometer or the relative humidity affect the latent/sensible heat ratio, they also affect the amount of evaporated – lost water.

Key words: heat, mass, losses, water.

1. INTRODUCTION

Ratio latent/sensible heat is very important in analysis of the water utilization in the cooling tower.

Evaporation in the process AB, $x_B - x_A$, shown in Fig. 1, is smaller in comparison with the process DB, $x_{\rm B} - x_{\rm D}$, since the latent heat and mass transfer is smaller for process AB compared to process DB, [1].

The quantity of heat released from the water to the air amounts to:

$$Q_{w} = m_{w} \cdot c_{w} \cdot t_{w1} - (m_{w} - \Delta m_{w}) \cdot c_{w} \cdot t_{w2} = c_{w} \cdot [m_{w} \cdot (t_{w1} - t_{w2}) + \Delta m_{w} \cdot t_{w2}]$$

$$Q_{w} = c_{w} [m_{w} (t_{w1} - t_{w2}) + \Delta m_{w} t_{w2}], (W)$$
(1)

DEMI 2019

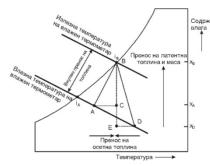


Fig. 1 Psychrometric analysis of the air passing through the cooling tower

¹ Professor, Vladimir Mijakovski, Bitola, Faculty of Technical Sciences, (vladimir.mijakovski@tfb.uklo.edu.mk)

² Associate professor, Filip Mojsovski, Skopje, Faculty of Mechanical Engineering,

⁽filip.mojsovski@mf.edu.mk)

³ Assistant professor, Monika Lutovska, Skopje, Faculty of Technical Sciences, (monika.lutovska@unt.edu.mk)

The amount of heat accepted by the air is:

$$Q_v = m_{v'}(i_{v2} - i_{v1})$$
, (W) (2)

The amount of evaporated - lost water is:

$$\Delta m_{\rm W} = m_{\rm V} (x_{\rm V2} - x_{\rm V1}), ({\rm m}^3/{\rm h})$$

The absolute humidity of the air is determined by the equation:

$$x_{v} = 0,62198 \cdot \frac{\varphi_{v} \cdot p_{s}}{p_{at} - \varphi_{v} \cdot p_{s}} , \text{ (kg/kg)}$$
(3)

with atmospheric pressure p_{at} set (or is determined depending on the altitude of the location).

Specific enthalpy of humid air amounts:

 $i_v = 1,006 \cdot t_v + x_v \cdot (2501 + 1,805 \cdot t_v)$, (kJ/kg) (4) At the point of saturation (the temperature of the wet thermometer) the enthalpy: $i_v = 1,006 \cdot t_{vt} + x_{s} \cdot (2501 + 1,805 \cdot t_{vt})$, (kJ/kg) (5) The humidity of the given the second point is:

The humidity of the air at the same point is:

$$x_{\rm s} = 0,62198 \cdot \frac{p_{s,v}}{p_{at} - p_{s,v}}$$
 , (kg/kg) (6)

Equations (4) and (5) obtain an equation to determine the temperature of a wet thermometer:

$$t_{\rm vt} = \frac{i_v - 2501 \cdot x_s}{1,006 + 1,805 \cdot x_s} \qquad , \ (^{\circ}{\rm C})$$

or:

$$x_{s1} = \frac{i_{v1} - t_{vt}}{2501 + 1,805 \cdot t_{vt}} ; \ x_{s2} = 0,62198 \cdot \frac{p_{s,v2}}{p_{at} - p_{s,v2}}, \ (kg/kg)$$
(8)

On the basis of the equations from (1) to (8), a spreadsheet in MS Excel was created for the determination of the amount of evaporated - lost water.

2. INFLUENCE OF THE CLIMATIC CURVE VALUE ON THE OPERATION OF COOLING TOWER

The analysis, according to the ASHRAE (American Society of Heating, Refrigerating and Air-Conditioning Engineers) approach, [2] and [3], is made for two groups of values from the climate curve, for both summer and winter periods.

2.1 SUMMER PERIOD

The analysis for the summer period is made for constant inlet temperature of the wet thermometer t_{vt1} =15,9°C, at 100% heat load of the cooling tower Q_0 = 320,927 MW (nominal water flow G_{w0} =30000 m³/h and nominal cooling range of water Δt_w =9,2 K, according to recommendations from [4] and [5].

Sensible heat is:

$$Q_{os1} = m_v \cdot c_{pv} \cdot (t_{v5} - t_{v1})$$
, kW

or:

$$Q_{os1} = m_v \cdot (i_{v1'} - i_{v1}), \text{ kW}$$

Latent heat is:

$$Q_{lat1} = m_v \cdot (i_{v5} - i_{v1'})$$
, kW

Amount of evaporated - lost water equals:

$$\Delta m_1 = m_v \cdot (x_{v5} - x_{v1})$$
, m³/h

where:

 m_v , kg/s – mass flow of air through the cooling tower;

 c_{pv} , kJ/kgK – isobaric specific heat of the air;

30519

17975

290408

302952

 t_{v5} , °C − output temperature of the air from the fill (heat exchanger) of the cooling tower at φ_{v5} ≈100%;

 t_{v1} , °C – air temperature entering in the fill (given values of the climatic curve, in this particular case t_{v1} = 17,5°C and φ_{v1} = 85%);

 $i_{Vi'}$, kJ/kg – enthalpy of the air at temperature t_{V5} , is used to determine the values of the latent and sensible heat;

 i_{v1} , kJ/kg – enthalpy of the air entering the fill (given values from the climatic curve, in this particular case t_{v1} = 17,5°C and φ_{v1} = 85%);

 i_{v5} , kJ/kg – enthalpy of the air exiting the fill at temperature t_{v5} and at relative humidity $\varphi_{v5} \approx 100\%$;

 x_{v1} , kg/kg – absolute humidity of the air entering the fill (given values from the climatic curve, in this particular case $t_{v1} = 17,5^{\circ}$ C and $\varphi_{v1} = 85\%$);

 x_{v5} , kg/kg – absolute humidity of the air exiting the fill at temperature t_{v5} and at relative humidity $\varphi_{v2} \approx 100\%$.

t _{v1}	Φv1	x _{v1} ·10 ³	t _{v2}	x _{v2} ·10 ³	∆x _v .10 ³	Δt_v	t _{w1}	t _{w2}
°C	%	kg/kg	°C	kg/kg	kg/kg	°C	°C	°C
17,5	85	11,57	31,73	32,60	22,03	14,23	35,37	26,17
20,0	67	10,65	31,62	32,75	22,10	11,62	35,41	26,21
25,0	40	8,59	31,22	32,86	24,27	6,22	35,38	26,18
27,4	31	7,66	31,06	32,95	25,29	3,66	35,40	26,20
		Qoset	Q _{lat}	0,8·∆W	1,0·∆W	1,1·∆	W	
		kW	kW	m³/h	m ³ /h	m ³ /l	n	
		69663	251264	294	367	404	ļ	
		56839	264088	310	387	426	5	

341

356

427

445

469

490

Table 1 Input data and results from the calculation for the summer period




Fig. 2 Psychrometric analysis of the air passing through the cooling tower, summer period

2.2 WINTER PERIOD

The analysis for the winter period is made for constant inlet temperature of the wet thermometer t_{vt1} =-6,0°C, at 100% heat load of the cooling tower Q_0 = 320,927 MW (nominal water flow G_{w0} =30000 m³/h and nominal cooling range of water Δt_w =9,2 K), according to recommendations from [4] and [5].

Sensible heat, in this case, is:

$$Q_{os2} = m_v \cdot c_{pv} \cdot (t_{v5} - t_{v2}), \text{ kW}$$

or:

$$Q_{os2} = m_v \cdot (i_{v2'} - i_{v1}), \text{ kW}$$

Latent heat is:

$$Q_{lat2} = m_v \cdot (i_{v5} - i_{v2'})$$
, kW

Amount of evaporated - lost water equals:

$$\Delta m_2 = m_v \cdot (x_{v5} - x_{v2})$$
 , m³/h

where:

 m_v , kg/s – mass flow of air through the cooling tower;

 c_{pv} , kJ/kgK – isobaric specific heat of the air;

 t_{v5} , °C − output temperature of the air from the fill (heat exchanger) of the cooling tower at ϕ_{v5} ≈100%;

 t_{v2} , °C – air temperature entering in the fill (given values of the climatic curve, in this particular case t_{v2} = -4,4°C and φ_{v2} = 61%);

 $i_{v2'}$, kJ/kg – enthalpy of the air at temperature t_{v5} , is used to determine the value of sensible and latent heat;

 i_{v2} , kJ/kg – enthalpy of the air entering the fill (given values from the climatic curve, in this particular case t_{v2} = -4,4°C and φ_{v2} = 61%);

 i_{v5} , kJ/kg – enthalpy of the air exiting the fill at temperature t_{v5} and at relative humidity $\varphi_{v5}\approx 100\%$;

 x_{v2} , kg/kg – absolute humidity of the air entering the fill (given values from the climatic curve, in this particular case t_{v2} = -4,4°C and φ_{v2} = 61%);

 x_{v5} , kg/kg – absolute humidity of the air exiting the fill at temperature t_{v5} and at relative humidity $\varphi_{v5}\approx 100\%$.

•							•	
t _{v1}	Φv1	x _{v1} ·10 ³	t _{v2}	x _{v2} ·10 ³	$\Delta x_v \cdot 10^3$	Δt_v	t _{w1}	t _{w2}
°C	%	kg/kg	°C	kg/kg	kg/kg	°C	°C	°C
-5,3	80	2,097	22,00	17,75	15,653	27,30	25,82	16,62
-4,4	61	1,726	21,96	17,76	16,034	26,36	25,82	16,62
-3,7	49	1,471	21,96	17,78	16,309	25,66	25,83	16,63
-2,9	35	1,124	21,92	17,77	16,646	24,82	25,82	16,62
		Qoset	Q _{lat}	0,8·∆W	1,0·∆W	1,1·∆W		
		kW	kW	m³/h	m ³ /h	m ³ /	m³/h	
		133227	187700	219	274	301		

Table 2 Input data and results from the calculation for the winter period

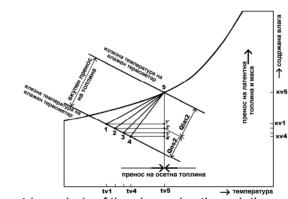


Fig. 3 Psychrometric analysis of the air passing through the cooling tower, winter period

From the values in Table 1 and Table 2, the following can be concluded: by increasing the outside air temperature, at a constant inlet temperature of a wet thermometer, the difference between the air temperatures entering and exiting the fill $(\Delta t_v = t_{v,izlez} - t_{v,vlez})$ is reduced. The ratio latent/sensible heat increases, thereby increasing the amount of evaporated – lost water. The amount of evaporated water is proportionally dependent upon heat load, 80%, 100% and 110% of the nominal value.

3. CONCLUSION

By reducing the difference in the air temperature at the exit and the entrance to/from the cooling tower ($\Delta t_v = t_{v,izlez} - t_{v,vlez}$), the latent heat transfer is increased (sensible heat transfer is reduced), thus, the absolute humidity increases proportionally. By increasing the value of absolute humidity, the amount of evaporated water is also increasing proportionally, i.e.:

$\Delta m = m_v \cdot (x_{v,izlez} - x_{v,vlez})$

In the summer period, with the decrease in the air temperature difference ($\Delta t_v = t_{v,izlez} - t_{v,vlez}$), the ratio of latent and sensitive heat (251264/69663 = 3,6: 1; 264088/56839

= 4,6: 1; 290408/30519 = 9.5: 1; 302952/17975 = 16.85: 1) significantly increases, thereby increasing the amount of evaporated water.

In the winter period, with the decrease in the air temperature difference ($\Delta t_v = t_{v,izlez} - t_{v,vlez}$), the ratio of latent and sensitive heat (187700/133227 = 1,41:1 ; 192213/128714 = 1,49:1 ; 195588/125339 = 1,56:1 ; 199668/121259 = 1,65:1) increases at lower rate, correspondingly increasing the amount of evaporated water.

REFERENCES

- -, ASHRAE Handbook of Fundamentals, Chapter 1 Psychrometrics, American Society of Heating, Refrigerating and Air -Conditioning Engineers, Atlanta, USA, 2017.
- [2] -, ASHRAE Handbook of HVAC systems and equipment, Chapter 40 Cooling towers, American Society of Heating, Refrigerating and Air - Conditioning Engineers, Atlanta, USA, 2016.
- [3] Mijakovski V., Acting of the climate curve on the performance of the cooling tower, PhD thesis, University "Ss. Kiril and Metodij", Faculty of Mechanical Engineering – Skopje, 2009.
- [4] DIN EN 14705: Heat exchangers Method of measurement and evaluation of thermal performances of wet cooling towers, Deutsches Institut Für Normung E.V., Berlin, Deutschland, 2005.
- [5] Hensley J.C., *Cooling tower fundamentals*, 2nd edition, SPX cooling technologies, Overland Park – Kansas, USA, 2006